





# M450e-900

The M450e-900 is a lightweight mulcher for 6-12 ton excavators. The weight is strongly optimized and allows easy handling. In particular, the installed gear motor allows simplified mounting on various excavators as well as rapid changing of carrier units, without installation of additional drain lines.

#### Benefits for you:

- + Plug and Mulch
- + Light weigth
- + Simple robust design



**Plug and Mulch** No extra drain line is required. Freewheel and pressure protection are already integrated into the motor.



Universal connection Using the adapter plate, the mulcher can be mounted on every position of the excavator arm.



13

M450e

**Stall protection** Counter blades prevent large objects infiltrating and stalling the rotor.



Wear plates...

...protect the particularly wear-prone areas in the housing and can be easily replaced.

| WORKING WIDHT IN [MM]   | 900           |
|-------------------------|---------------|
| Volume flow gpm [l/min] | 60-110        |
| Overall width in [mm]   | 1236          |
| Weight lb [kg]*         | 480           |
| Tools                   | 20 x UPTs/BCS |

# M450e-1100

The M450e is a hydraulic mulcher for universal use with excavators of 12 to 20 tons and construction equipment

#### Benefits for you:


- + Exceptionally simple handling
- + Maximum safety
- + Top shredding quality




Stall protection Counter blades prevent large objects infiltrating and stalling the rotor.



**Closed housing** The closed housing improves safety by preventing wood and stones from flying out.



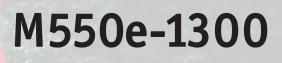
Flexible mounting A universal plate enables the mulcher to be mounted on a wide variety of carrier vehicles.



Variable displacement motor The 80 cc motor with high pressure variable displacement allows individual adjustment with maximum torque.

| WORKING WIDTH IN [MM]   | 1100                          |
|-------------------------|-------------------------------|
| Maximum pressure bar    | 400                           |
| Volume flow gpm [l/min] | 100-200                       |
| Overall width in [mm]   | 1282                          |
| Weight lb [kg]*         | 750                           |
| Tools                   | 30 x HDT/ 24 x UPTs/ 24 x BCS |

\*Weight is depending on the equipment.



AHUL

The M550e is a hydraulic mulcher for universal use with excavators of 18-30 tons and for construction equipment.

#### **Benefits for you:**

- + High stability and lifetime
- + Reduced power requirement
- + Flexible configurable



Coating of the housing The housing itself with wear resistant liners at critical areas.



No hydraulic hoses No hydraulic hoses at the outside of the housing, which can rip off or get damaged at heavy use.



Flexible mounting A universal plate enables the mulcher to be mounted on a wide variety of carrier vehicles.



Two-stage counter blades

The housing is equipped with two-stage counterblades made of highly wear-resistent steel, which increases the crushing quality. An adittional crushing of the material can be achieved through the counterblades in the flap, which can be ordered as an option.

| WORKING WIDHT IN [MM]   | 1300                 |
|-------------------------|----------------------|
| Volume flow gpm [l/min] | 70-260               |
| Overall width in [mm]   | 1680                 |
| Weight lb [kg]*         | 1330                 |
| Belt- transmission      | 4                    |
| Tools                   | 32 x UPTs / 28 x BCS |

## **TECHNICAL DATA**

|       | Working width<br>in mm | Overall width<br>(x1) in mm | Height (y1)<br>in mm | Depth (z)<br>in mm | Power class<br>in PS | Volume flow<br>l/min | Weight<br>in kg* | Tools                            |  |
|-------|------------------------|-----------------------------|----------------------|--------------------|----------------------|----------------------|------------------|----------------------------------|--|
|       | 900                    | 1236                        | 656                  | 678                | max.90               | 60-110               | 480              | 20 x UPTs/BCS                    |  |
| M450e | 1100                   | 1382                        | 910                  | 816                | 60-120               | 100-200              | 750              | 30 x HDT/ 24 x<br>UPTs/ 24 x BCS |  |
| M550e | 1300                   | 1680                        | 979                  | 1161               | 250                  | 70-260               | 1330             | 32 x UPTs / 28 x BCS             |  |

\*Weight is depending on the equipment



# TOOLS

## TYPE BCS

- + High cutting performance
- + Easy load handling while mulching



HM028

## TYPE UPTS

- + Belt tension stays stable
- + Reduced fuel consumption



UPTs02

UPTs04

TYPE HDT

+ High flexibility+ First-class mulch quality





Sales and service in your area you can find on www.prinoth.com

PRINOTH GmbH Im Branden 15 88634 Herdwangen GERMANY Tel. +49 7557 9212 0 Fax +49 7557 9212 92 prinoth.germany@prinoth.com PRINOTH AG Brennerstraße 34 39049 Sterzing (BZ) ITALY Tel. +39 0472 72 26 22 Fax +39 0472 72 26 18 prinoth@prinoth.com